Projection distance

PT-MZ770/PT-MZ770L, PT-MZ670/PT-MZ670L, PT-MZ570/PT-MZ570L

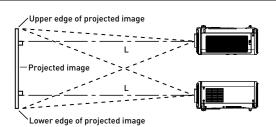
Unit: meters (feet)

Diagonal	Projection distance (L)										
image size	ET-ELW21	ET-ELW22		ET-ELW20		Standard zoom lens / ET-ELS20		ET-ELT22		ET-ELT23	
Throw ratio	0.764:1	0.786-	0.983:1	1.21-1.66:1		1.61-2.76:1		2.72-4.48:1		4.44-7.12:1	
(16:10 aspect ratio)	fix	min. (wide)	max. (tele)	min. (wide)	max. (tele)	min. (wide)	max. (tele)	min. (wide)	max. (tele)	min. (wide)	max. (tele)
1.02 [40"]	0.63 (2.1)			1.02 (3.3)	1.41 [4.6]	1.36 (4.5)	2.35 (7.7)	2.29 (7.5)	3.81 (12.5)	3.72 (12.2)	6.03 (19.8)
1.27 [50"]	0.80 (2.6)			1.29 (4.2)	1.77 (5.8)	1.71 (5.6)	2.95 (9.7)	2.89 (9.5)	4.79 (15.7)	4.70 (15.4)	7.59 (24.9)
1.52 [60"]	0.97 (3.2)	1.00 (3.3)	1.26 (4.1)	1.55 (5.1)	2.14 (7.0)	2.06 (6.8)	3.55 (11.6)	3.49 (11.5)	5.77 (18.9)	5.68 (18.6)	9.15 (30.0)
1.78 [70"]	1.14 (3.7)	1.18 (3.9)	1.48 (4.9)	1.82 (6.0)	2.50 (8.2)	2.42 (7.9)	4.15 (13.6)	4.09 [13.4]	6.75 (22.1)	6.66 (21.9)	10.71 (35.1)
2.03 [80"]	1.32 [4.3]	1.35 (4.4)	1.69 (5.5)	2.09 (6.9)	2.87 (9.4)	2.77 (9.1)	4.76 (15.6)	4.69 [15.4]	7.73 (25.4)	7.64 (25.1)	12.27 [40.3]
2.29 [90"]	1.49 [4.9]	1.53 (5.0)	1.91 (6.3)	2.36 (7.7)	3.23 (10.6)	3.12 (10.2)	5.36 (17.6)	5.30 (17.4)	8.71 (28.6)	8.63 [28.3]	13.83 (45.4)
2.54 [100"]	1.66 (5.4)	1.71 (5.6)	2.13 (7.0)	2.63 (8.6)	3.60 (11.8)	3.48 (11.4)	5.96 (19.6)	5.90 (19.4)	9.69 (31.8)	9.61 (31.5)	15.39 (50.5)
3.05 [120"]	2.00 (6.6)	2.06 (6.8)	2.56 (8.4)	3.16 (10.4)	4.33 [14.2]	4.18 (13.7)	7.16 (23.5)	7.10 (23.3)	11.65 (38.2)	11.57 (38.0)	18.51 (60.7)
3.81 [150"]	2.52 [8.3]	2.58 (8.5)	3.22 (10.6)	3.99 (13.1)	5.42 (17.8)	5.24 (17.2)	8.96 [29.4]	8.90 (29.2)	14.59 [47.9]	14.52 (47.6)	23.19 [76.1]
5.08 [200"]	3.38 (11.1)	3.46 (11.4)	4.30 (14.1)	5.31 (17.4)	7.25 (23.8)	7.01 (23.0)	11.96 (39.2)	11.91 (39.1)	19.49 [63.9]	19.43 (63.7)	30.99 (101.7)
6.35 [250"]	4.24 [13.9]	4.34 (14.2)	5.39 (17.7)	6.65 (21.8)	9.07 (29.8)	8.77 (28.8)	14.96 [49.1]	14.91 [48.9]	24.39 (80.0)	24.34 (79.9)	38.79 [127.3]
7.62 [300"]	5.10 (16.7)	5.21 (17.1)	6.48 (21.3)	7.99 (26.2)	10.90 (35.8)	10.54 (34.6)	17.97 (59.0)	17.92 (58.8)	29.29 [96.1]	29.25 (96.0)	46.59 (152.9)
8.89 [350"]	5.95 (19.5)	6.09 (20.0)	7.56 (24.8)	9.33 (30.6)	12.73 (41.8)	12.30 (40.4)	20.97 (68.8)	20.92 [68.6]	34.19 (112.2)	34.16 (112.1)	54.39 (178.4)
10.16 [400"]	6.81 [22.3]	6.97 (22.8)	8.65 (28.4)	10.67 (35.0)	14.55 (47.7)	14.07 (46.2)	23.97 (78.6)	23.93 [78.5]	39.09 [128.2]	39.07 [128.2]	62.19 (204.0)

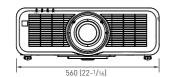
PT-MW730/PT-MW730L, PT-MW630/PT-MW630L, PT-MW530/PT-MW530L

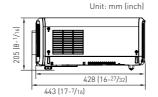
Unit: meters (feet)

Diagonal	Projection distance (L)										
image size	ET-ELW21 ET-ELW22		ET-ELW20		Standard zoom lens / ET-ELS20		ET-ELT22		ET-ELT23		
Throw ratio	0.774:1	0.789-1	0.987:1	1.23-1.68:1		1.63-2.79:1		2.76-4.54:1		4.49-7.21:1	
(16:10 aspect ratio)	fix	min. (wide)	max. (tele)	min. (wide)	max. (tele)	min. (wide)	max. (tele)	min. (wide)	max. (tele)	min. (wide)	max. (tele)
1.02 [40"]	0.64 [2.1]			1.03 (3.4)	1.42 (4.7)	1.38 (4.5)	2.38 (7.8)	2.32 (7.6)	3.85 (12.6)	3.76 [12.3]	6.10 (20)
1.27 [50"]	0.81 (2.7)			1.30 (4.3)	1.79 (5.9)	1.74 (5.7)	2.99 (9.8)	2.93 [9.6]	4.85 (15.9)	4.76 (15.6)	7.68 (25.2)
1.52 [60"]	0.99 (3.2)	1.01 (3.3)	1.26 (4.1)	1.58 (5.2)	2.16 (7.1)	2.09 (6.9)	3.6 (11.8)	3.54 (11.6)	5.84 (19.2)	5.75 (18.9)	9.26 (30.4)
1.78 [70"]	1.16 (3.8)	1.18 (3.9)	1.48 (4.9)	1.85 (6.1)	2.53 (8.3)	2.45 (8.0)	4.21 [13.8]	4.14 [13.6]	6.83 [22.4]	6.75 (22.1)	10.84 (35.6)
2.03 [80"]	1.33 (4.4)	1.36 (4.5)	1.70 (5.6)	2.12 (7.0)	2.90 (9.5)	2.81 (9.2)	4.82 (15.8)	4.75 (15.6)	7.82 (25.7)	7.74 (25.4)	12.42 (40.7)
2.29 [90"]	1.51 (5.0)	1.54 (5.1)	1.92 (6.3)	2.39 (7.8)	3.27 (10.7)	3.16 (10.4)	5.42 (17.8)	5.36 (17.6)	8.81 (28.9)	8.73 (28.6)	14.00 (45.9)
2.54 [100"]	1.68 (5.5)	1.71 (5.6)	2.14 (7.0)	2.66 (8.7)	3.64 [11.9]	3.52 (11.5)	6.03 (19.8)	5.97 [19.6]	9.80 (32.2)	9.73 (31.9)	15.58 (51.1)
3.05 [120"]	2.03 (6.7)	2.06 (6.8)	2.57 (8.4)	3.21 (10.5)	4.38 [14.4]	4.24 [13.9]	7.25 (23.8)	7.19 [23.6]	11.79 (38.7)	11.72 (38.5)	18.73 (61.5)
3.81 [150"]	2.55 (8.4)	2.59 (8.5)	3.23 (10.6)	4.02 [13.2]	5.48 (18.0)	5.31 (17.4)	9.07 (29.8)	9.01 (29.6)	14.76 (48.4)	14.70 (48.2)	23.47 (77.0)
5.08 [200"]	3.42 [11.2]	3.47 (11.4)	4.32 (14.2)	5.38 (17.7)	7.33 (24.0)	7.09 (23.3)	12.11 (39.7)	12.05 (39.5)	19.72 (64.7)	19.67 (64.5)	31.36 (102.9)
6.35 [250"]	4.29 [14.1]	4.35 (14.3)	5.41 (17.7)	6.74 [22.1]	9.17 (30.1)	8.88 (29.1)	15.16 (49.7)	15.10 (49.5)	24.68 (81.0)	24.64 (80.8)	39.26 [128.8]
7.62 [300"]	5.16 (16.9)	5.23 (17.2)	6.50 (21.3)	8.10 (26.6)	11.02 (36.2)	10.67 (35.0)	18.20 (59.7)	18.14 (59.5)	29.64 (97.2)	29.61 (97.1)	47.15 (154.7)
8.89 [350"]	6.03 [19.8]	6.11 (20.0)	7.59 (24.9)	9.46 (31.0)	12.86 [42.2]	12.45 (40.8)	21.24 [69.7]	21.18 [69.5]	34.59 (113.5)	34.58 (113.5)	55.04 (180.6)
10.16 [400"]	6.89 [22.6]	6.99 [22.9]	8.68 (28.5)	10.82 (35.5)	14.71 [48.3]	14.24 [46.7]	24.28 (79.7)	24.22 [79.5]	39.55 (129.8	39.55 (129.8)	62.94 [206.5]



Dimensions





Panasonic®



For more information about Panasonic projectors, please visit: Projector Global Website – panasonic.net/cns/projector Facebook – www.facebook.com/panasonicprojector YouTube – www.youtube.com/user/PanasonicProjector

Weights and dimensions shown are approximate. Specifications and appearance are subject to change without notice. Product availability differs depending on region and country. This product may be subject to export control regulations. PJLink" is a registered trademark or pending trademark in Japan, the United States, and other countries and regions. The terms HDMI and HDMI High-Definition Multimedia Interface, and the HDMI Logo are trademarks or registered trademarks of HDMI Licensing Administrator, Inc. in the United States on other countries. All other trademarks are the property of their respective trademark owners. © 2018 Panasonic Corporation. All rights reserved.

All information included here is valid as of July 2018.

MZ770series_G1 Printed in Japan.

Panasonic

BUSINESS

MZ770 Series

LCD Projectors

Worldwide

Paralympic Partner

Worldwide Olympic Partner

PT-**MZ770/MW730** PT-**MZ670/MW630**















The PT-MZ770 Series features newly released 8,000-lumen high-brightness projector models that enable clear and vivid large-screen projection in bright environments. The MZ770 Series combines Panasonic's time-proven LCD with industry-leading SOLID SHINE Laser light-source technology to achieve consistent high-quality pictures and extremely stable performance. Flexible installation in corporate or educational facilities is complemented by an efficient Eco Filter, which helps to extend maintenance to about 20,000 hours*.

* Around this time, original light source brightness will have decreased by approximately 50 %. IEC62087: 2008 Broadcast contents, Dynamic Contrast [2], under conditions of 0.15 mg/m³ of particulate matter. Estimated maintenance time varies depending on environment.

LCD Projectors

MZ770 Series

















PT-MZ770 Series

	PT-MZ770	PT-MZ770L	PT-MZ770LB*	PT-MW730	PT-MW730L	
Brightness			8,000 lm			
Resolution		WUXGA		WXGA		
Contrast			3,000,000 : 1**			
Cabinet color	Wh	ite	Black	White		
ens	With supplied lens	Withou	ut lens	With supplied lens	Without lens	

PT-MZ670 Series

PT-MZ670	PT-MZ670L	PT-MZ6	670LB*	PT-MW630)	PT-MW630L	
		6,50	0 lm				
WUXGA WXGA							
3,000,000 : 1**							
White		Bla	Black			White	
With supplied lens	Withou	ut lens With supplied le			ens	Without lens	
PT-MZ570	PT-MZ5	70L	PT-	·MW530		PT-MW530L	
		5.50	0 lm				
	White With supplied lens	WUXGA White With supplied lens Withou	6,50 WUXGA 3,000,0 White Bla With supplied lens Without lens PT-MZ570 PT-MZ570L	6,500 lm WUXGA 3,000,000 : 1** White Black With supplied lens Without lens	6,500 lm	6,500 lm WUXGA WX 3,000,000 : 1** White Black Wh With supplied lens Without lens With supplied lens PT-MZ570 PT-MZ570L PT-MW530	

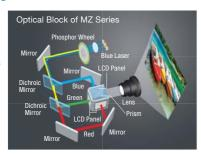
	PT-MZ570	PT-MZ570L	PT-MW530	PT-MW530L		
Brightness		5,50	0 lm			
Resolution	WUX	KGA	WXGA			
Contrast	3,000,000 : 1**					
Cabinet color	White					
Lens	With supplied lens	Without lens	With supplied lens	Without lens		

^{*} PT-MZ770LB and PT-MZ670LB are only available in Americas and Europe. ** With Dynamic Contrast 1/2, Image Mode set to Dynamic

Brilliant Picture Quality

Vivid Images in Bright Environments

SOLID SHINE Laser phosphor drive with advanced LCD optical engine projects bright, vivid, and detailed pictures even in rooms with high levels of artificial light. Text is reproduced clearly and legibly, while graphics and video retain excellent color saturation and high contrast.



Dynamic Contrast of 3,000,000:1*1 for Natural Image Expression

Precision laser power output modulation achieves high contrast with low power consumption, enabling superior expression of light and dark scenes for a natural, comfortable viewing experience. The MZ770 Series features high 3,000,000:1*1 dynamic contrast.

Daylight View Basic Optimizes Pictures in **Bright Spaces**

Daylight View Basic delivers clear and sharp images by enhancing detail, particularly in dark areas of the image, that are difficult to see in brightly lit rooms. A sensor measures ambient light while Daylight View Basic adjusts halftone color and brightness to suit surrounding illumination.





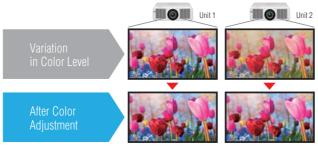
Detail Clarity Processor 4 Provides Pin-Sharp Insight

Proprietary circuitry analyzes individual video frames to clarify areas of each image containing fine details. Algorithms pull information from four frequency bands of the signal, sharpening outlines, correcting contours, and reducing ringing noise for a vastly superior picture.



Color Adjustment Function

Color Adjustment makes it easy to correct slight variations in the color reproduction range of individual units set up for multiple projection, particularly those in side-by-side configuration. Correction is performed on 3 or 7 colors.



Low Maintenance with ECO Functions

No Light-Source Replacement for 20,000 Hours*2

Laser light-source lifespan is extended to 20,000 hours*2, cutting running costs, labor, and wastage in comparison to lamp-based projectors. By reducing use of consumable parts, organizations can also streamline spare-part inventories.

ECO Management System with Intelligent **Light-Source Control**

Energy efficiency is achieved by automatically reducing light-source output power in dim rooms, and by transitioning to a low-power mode when no signal is detected.





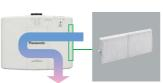
Dust-Resistant Cabinet with One-Way Airflow Design

Dust-resistant cabinet has an unobstructed one-way airflow with improved hermetic sealing around the filter module and air-intake duct. Better lens-assembly hermeticity reduces dust intrusion and extends picture brightness.

Reusable Eco Filter Replacement Extended to 20,000 Hours*3

Eco Filter includes a Micro Cut Filter that collects minute dust particles with an electrostatic effect. Together with the dust-resistant projector cabinet, Eco Filter enables

long-term use in dusty conditions with less downtime. Replacement is at about 20.000 hours*3, and the filter can be washed and reused*4

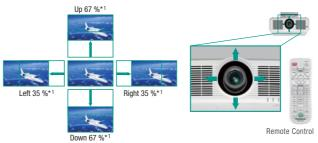


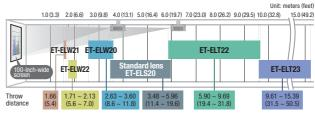
^{*1} With image mode set to "Dynamic" and Dynamic Contrast set to 1 or 2. *2 Around this time, original light source brightness will have decreased by approximately 50 %. IEC62087: 2008 Broadcast contents, Dynamic Contrast [2], under conditions of 0.15 mg/m³ of particulate matter. Estimated maintenance time varies depending on environment. *3 Under conditions of 0.15 mg/m³ of particulate matter. Estimated maintenance time varies depending on environment. *4 Please follow the procedures listed in the operating instructions when washing filter with water. Replacement is recommended after filter has been washed and reused twice, or if filter is not sufficiently clean after washing.

Excellent System Flexibility

Powered Lens Shift, Zoom, and Focus

Wide adjustment range of the powered horizontal/vertical lens-shift function enhances convenience and versatility during installation. Zoom and focusing are also easily performed with the supplied remote control.





For PT-MZ770/MZ770L, PT-MZ670/MZ670L and PT-MZ570/MZ570L (16:10 aspect ratio)

Supports 4K Input PT-MZ770 ONLY

The PT-MZ770 supports uncompressed 4K signal input via HDMI® or DIGITAL LINK. Images are converted to Full HD (1920 x 1080) on playback.

Auto Image Rotation

Images are automatically*2 rotated depending on projector orientation-upside-down on the ceiling or set on a table-using a built-in angle sensor.



ABCDEF

Quiet Operation

The quiet design keeps noise levels down to a low 26 dB*3 in Quiet Mode with the cooling fan hardly audible, minimizing distractions during presentations.

Single-Cable DIGITAL LINK Connection for AV and Control Signals

Based on HDBaseT™ technology, DIGITAL LINK supports transmission of video, audio*4, and control commands through a single CAT 5e or higher STP cable for distances of 150 m*5 (492 ft). An DIGITAL optional DIGITAL LINK Switcher or Digital Interface Box LINK_ further streamlines installation in large venues.

Project Wirelessly with Optional Module

An optional ET-WM300 wireless module supports media projection from Windows® and Mac PCs, iOS devices, and Android™ devices with an appropriate app installed. Whether projecting from desk or ceiling, there's no need for cables, and a variety of file formats are supported.

· Plug and Share

Insert a USB memory device into the projector's USB terminal. In less than a minute, configuration setting file and an application are copied. Plug the USB memory device into your PC, click the player icon, and transmit video and stills wirelessly to the projector-no software or network setup required.



Additional Features

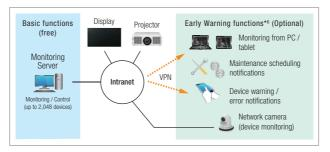
- Free 360-degree projector cabinet installation for flexible projection from almost any angle
- · Screen Adjustment Functions for complex screen surfaces



Loaded with High-Value Features

Multi Monitoring & Control Software

Panasonic Multi Monitoring & Control Software supports up to 2,048 devices over LAN and features system map visualization or auto-search of devices to be registered. The free software is available with Early Warning functions (automatic free 90-day trial available). These advanced functions enable real-time monitoring, abnormality detection, and notification before servicing is required. Administrators can achieve seamless control and real-time monitoring while preventing potential problems, saving time, and enhancing system reliability.



Quick Start and Quick Off

The laser light source doesn't require any time to warm up, so images appear almost instantly on projectors with Quick Start/Quick Off function. There's also no cool-down needed when turning the power off. It's safe to switch the projector on and off any time desired.

Fade In and Fade Out

Another benefit of digital laser output power modulation technology is a handy Fade In/Fade Out function, which allows users to commence or conclude their presentation to professional effect.

Additional Features

- Data cloning via USB or LAN terminal
- DICOM Simulation Mode
- USB Memory Viewer
- Compatible with PJLink[™] (Class 2), Crestron Connected™ FXTRON XTP and AMX D.D
- · Direct Power Off
- Audio Standby Mode
- Scheduling Function Smart Projector Control
- Presentation Support Function • Extensive high-quality AV terminals
- Supports Panasonic LinkRay™
- LinkRay.

^{*1} Adjustment range may vary depending on lens attached. *2 Manual setting also available via setup menu. *3 Value for PT-MZ670 Series. Value for PT-MZ770 Series is 28 dB (Quiet Mode). When in Quiet Mode, brightness decreases to 70% of maximum. *4 Audio transmission depends on model's audio capability. *5 150 m (492 ft) transmission available with ET-YFB200G DIGITAL LINK Switcher for signals up to 1080p in Long Reach Mode only. *6 Software functionality varies depending on the model.

Specifications

Model	With supplied lens	PT-MZ770	PT-MW730						
	Without lens	PT-MZ770L	PT-MW730L						
Projector typ		LCD projector							
LCD panel	Panel size	19.3 mm (0.76") diagonal (16:10 aspect ratio)							
p	Display method	Transparent LCD panel (x 3, R/G/B)							
	Drive method	Active matrix							
	Pixels	2,304,000 (1920 x 1200) x 3, total of 6,912,000 pixels	1,024,000 (1280 x 800) x 3, total of 3,072,000 pixels						
ight source		Laser diode (Class 1) (Class 3R for US models)	1,024,000 (1200 x 000) x 3, total of 3,072,000 pixels						
rightness*		8,000 lm							
Resolution		1920 x 1200 pixels*2	1280 x 800 pixels*2						
ontrast		3,000,000:1 (Dynamic Mode/Dynamic Contrast 1/2)	1200 X 000 pixels						
Screen size	(diagonal)	1.02–10.16 m (40–400 in), 16:10 aspect ratio							
oci eeli size	(ulaguriai)	1.52–10.16 m (40–400 in), 16.10 aspect ratio							
Center-to-co	orner uniformity*1	90 %							
ens		PT-MZ770/MW730: Powered zoom (throw ratio 1.6–2.8 :1), $F = 1.7$ –2.3, $f = 26.8$ –45 PT-MZ770L/MW730L: Optional powered zoom/focus lenses	.5 mm						
ptical	Vertical (from center of screen)	±67 % (powered) (for supplied lens)							
xis shift*3*	Horizontal (from center of screen)	±35 % (powered) (for supplied lens)							
Keystone co	prrection range*3	Vertical: ±25°, Horizontal: ±30° (for supplied lens)	Vertical: ±35°, Horizontal: ±35° (for supplied lens) (Up to a total of ±55° during simultaneous horizontal and vertical correction)						
nstallation		Horizontal/Vertical, free 360-degree installation							
Terminals	HDMI IN	HDMI 19-pin x 2 (Compatible with HDCP 2.2, Deep Color), audio signal: Linear PCM (Sampling frequency: 48 kHz/44.1 kHz/32 kHz)	HDMI 19-pin x 2 (Compatible with HDCP, Deep Color), audio signal: Linear PCM (Sampling frequency: 48 kHz/44.1 kHz/32 kHz)						
	RGB 1 IN	BNC x 5 (RGB or YPaPa/YCaCn x 1)							
	RGB 2 IN	D-sub HD 15-pin (female) x 1 (Compatible with RGB or YPBPR/YCBCR)							
	VIDEO IN	Pin jack x 1 (composite video)							
	MONITOR OUT	D-sub HD 15-pin (female) x 1 (Compatible with RGB or YPBPR/YCBCR)							
	AUDIO IN 1								
	AUDIO IN 2	M3 stereo mini jack x 1 (L-R)							
	AUDIO IN 3	M3 stereo mini jack x 1 (L-R)							
	VARIABLE AUDIO OUT	Pin jack x 2 (L-R)							
	SERIAL IN	M3 stereo mini jack x 1, 0 V [rms] to 2.0 V [rms] variable							
		D-Sub 9-pin (female) x 1, RS-232C compliant, for computer control							
	REMOTE 1 IN	D-Sub 9-pin (female) x 1, for contact control							
	REMOTE 2 IN	M3 stereo mini jack x 1, for remote control (wired)							
	LAN	RJ-45 x 1 for network connection, 10Base-T, 100Base-TX, Compatible with PJLink™ (Class 2)							
	DIGITAL LINK/LAN	RJ-45 x 1 for network and DIGITAL LINK connection HDBase-T [™] compliant, 100Base-TX, Compatible with PJLink™ (Class 2), HDCP 2.2, Deep Color	RJ-45 x 1 for network and DIGITAL LINK connection HDBase-T ^M compliant, 100Base-TX, Compatible with PJLink ^M (Class 2), HDCP, Deep Color						
	MEMORY VIEWER/PAIRING	USB connector (type A) x 1, for Memory Viewer function/pairing function							
	DC OUT	USB connector (type A) x 1, for power supply (DC 5 V, maximum 2 A)*5							
	WIRELESS MODULE	USB connector x 1, for optional wireless model ET-WM300 only							
ower supp	ly	100–240 V AC, 50/60 Hz							
ower cons	umption	570 W	545 W						
uilt-in spea	aker	10 W (monaural)							
imensions	(W x H x D)	PT-MZ770/MW730: 560 x 205*6 x 443 mm (22 1/16" x 8 1/16"*6 x 17 7/16") (with supplied lens) PT-MZ770L/MW730L: 560 x 205*6 x 428 mm (22 1/16" x 8 1/16"*6 x 16 27/32") (without lens)							
/eight*7		PT-MZ770/MW730: Approximately 17.1 kg (37.7 lbs) (with supplied lens) PT-MZ770L/MW730L: Approximately 16.2 kg (35.7 lbs) (without lens)							
abinet mat	terials	Molded plastic (PC + ABS)							
perating n	oise*1	35 dB (LIGHT POWER: NORMAL/ECO Mode), 28 dB (LIGHT POWER: Quiet Mode)							
ilter		x 1, estimated maintenance time: approx. 20,000 hours*8							
perating e	nvironment	Operating temperature: 0 °C-45 °C (32 °F-113 °F)*9, operating humidity: 20 %-80 %	(no condensation)						
Applicable s	software/application	Logo Transfer Software, Multi Monitoring & Control Software, Wireless Manager ME, Plu	g and Share, Smart Projector Control App, Wireless Projector App						
Supplied ac	cessories	Power cord with power cord holder*10, wireless/wired remote control unit x 1, batteries	(R03/LR03/AAA type x 2), CD-R0M x 1 (operation manual)						

Optional accessories

Zoom Lens ET-ELW20

ET-PKE301B























ET-YFB100G










*12 Available only in the US and Europe. *13 US, Canada, Australia, New Zealand, Thailand, and Japan only.

	with supplied lens	F1-WZ070	F1-IW2370	F I - IVIVVOSO	F I-MINADOO						
	Without lens	PT-MZ670L	PT-MZ570L	PT-MW630L	PT-MW530L						
Projector typ	pe	LCD projector									
LCD panel	Panel size	19.3 mm (0.76") diagonal (16	19.3 mm (0.76") diagonal (16:10 aspect ratio)								
	Display method	Transparent LCD panel (x 3, R	/G/B)								
	Drive method	Active matrix									
	Pixels	2,304,000 (1920 x 1200) x 3, total of 6,912,000 pixels 1,024,000 (1280 x 800) x 3, total of 3,072,000 pixels									
Light source)	Laser diodes (Class 1) (Class 3)	R for US models)								
Brightness*1	1	6,500 lm	5,500 lm	6,500 lm	5,500 lm						
Resolution		1920 x 1200 pixels*2	,	1280 x 800 pixels*2							
Contrast		3,000,000:1 (Dynamic Mode/	Dynamic Contrast 1/2)	1							
Screen size	(diagonal)	1.02-10.16 m (40-400 in), 10 1.52-10.16 m (60-400 in) with	6:10 aspect ratio th the ET-ELW22, 16:10 aspect ratio								
Center-to-co	orner uniformity*1	90 %									
Lens			W530: Powered zoom (Throw Ratio 1.6–2.1 DL/MW530L: Optional powered zoom/focus								
Optical	Vertical (from center of screen)	±67 % (powered) (for supplied	d lens)								
axis shift*3*4	Horizontal (from center of screen)	±35 % (powered) (for supplied	i lens)								
Keystone co	prrection range*3	Vertical: ±25 °, Horizontal: ±3	0 ° (for supplied lens)		l: ±35° (for supplied lens) ring simultaneous horizontal and vertical correction)						
Installation		Horizontal/Vertical, free 360-d	egree installation								
Terminals	HDMI IN	HDMI 19-pin x 2 (Compatible v	vith HDCP, Deep Color), audio signal: Linear I	PCM (Sampling frequency: 48 kHz/44.1 kHz	/32 kHz)						
	RGB 1 IN	BNC x 5 (RGB or YPBPR/YCBCR x 1)									
	RGB 2 IN	D-sub HD 15-pin (female) x 1 (Compatible with RGB or YPBPR/YCBCR)									
	VIDEO IN	Pin jack x 1 (composite video)									
	MONITOR OUT	D-sub HD 15-pin (female) x 1 (Compatible with RGB or YPBPR/YCBCR)									
	AUDIO IN 1	M3 stereo mini jack x 1 (L-R)									
	AUDIO IN 2	M3 stereo mini jack x 1 (L-R)									
	AUDIO IN 3	Pin jack x 2 (L-R)									
	VARIABLE AUDIO OUT	M3 stereo mini jack x 1, 0 V [n	ms) to 2.0 V (rms) variable								
	SERIAL IN		232C compliant, for computer control								
	REMOTE 1 IN	D-Sub 9-pin (female) x 1, for c									
	REMOTE 2 IN	M3 stereo mini jack x 1, for re									
	LAN			P II ink™ (Clace 2)							
	DIGITAL LINK/LAN	RJ-45 x 1 for network connection, 10Base-T, 100Base-TX, Compatible with PJLink™ (Class 2)									
	MEMORY VIEWER/PAIRING	RJ-45 x 1 for network and DIGITAL LINK connection HDBase-T TM compliant, 100Base-TX TM , Compatible with PJLink TM (Class 2), HDCP, Deep Color									
	DC OUT										
		USB connector (type A) x 1, for power supply (DC 5 V, maximum 2 A)*5									
Dower ownel	WIRELESS MODULE	USB connector x 1, for optional wireless model ET-WM300 only									
Power suppl	-	100–240 V AC, 50/60 Hz	450 W	505 W	415 W						
Power consu	•	525 W	450 W	303 W	410 W						
Built-in spea Dimensions		10 W (monaural) PT-MZ670/MZ570/MW630/MW530: 560 x 205*6 x 443 mm (22 ¹/16" x 8 ¹/16"*6 x 17 ₹/16") (with supplied lens) PT-MZ670L/MZ570L/MW630L/MW530L: 560 x 205*6 x 428 mm (22 ¹/16" x 8 ¹/16"*6 x 16 ²27/32") (without lens)									
Weight*7		PT-M2670L/M2570L/MW630L/MW630L: 500 x 205 ° x 426 IIIII (22 '16 x 6 '716 ° x 16 2 1/32) (Willout letis) PT-M2670L/M2570/MW630L/MW630L: Approximately 16.9 kg (37.3 lbs) (with supplied lens) PT-M2670L/M2570L/MW630L/MW630L: Approximately 16.1kg (35.5 lbs) (without lens)									
Cabinet mat	terials	Molded plastic (PC + ABS)	., , , , , , , , , , , , , , , , , , ,	· · · · · · · · · · · · · · · · · · ·							
Operating no			L/ECO Mode), 26 dB (LIGHT POWER: Quiet N	Mode)							
Filter		x 1, estimated maintenance tin		·							
	nvironment			20 %-80 % (no condensation)							
Operating environment Applicable software/application			Operating temperature: 0 °C-45 °C (32 °F-113 °F)*9, operating humidity: 20 %-80 % (no condensation)								
Annlicable 9		Logo Transfer Software, Multi Monitoring & Control Software, Wireless Manager ME, Plug and Share, Smart Projector Control App, Wireless Projector App Power cord with power cord holder*10, wireless/wired remote control unit x 1, batteries (R03/LR03/AAA type x 2), CD-ROM x 1 (operation manual)									

*1 Measurement, measuring conditions, and method of notation all comply with ISO 21118 international standards. *2 Input signals that differ from supported resolution will be converted. *3 Values vary depending on lens used. Please refer to Spec File or Operating Instructions. *4 Optical A residence of the control of the ET-ELW21. 'S On standby, power supply is available with Quick Standby, ower Managements et to Ready, '6' With legs at shortest position. 'T Average value. May differ depending on models. 'B Under conditions with 10. The Mark The Control of th

Terminals



1 DC OUT
2 RGB 1 IN
3 VIEWER/PAIRING
4 LAN
5 RGB 2 IN
6 DIGITAL LINK/LAN
7 VIDEO IN
8 HDMI 1/2 IN

9 REMOTE 1 IN 10 MONITOR OUT 11 SERIAL IN 12 AUDIO IN 1/2 13 AUDIO IN 3 14 VARIABLE AUDIO OUT 15 REMOTE 2 IN